Mini-IQ

Mini-Controller & Reader

Supplemental selection, installation, and configuration guidance



About the Contents

This supplemental contains information to assist the installer in the selection, installation, configuration and maintenance to the Proxess Mini-IQ (mini-controller & reader pair).

The first four (4) pages is the Mini-IQ data sheet from the Proxess website's "Support & Data Sheets" tab.

The following page is a screenshot of the "Design Guide" tab on the Proxess website and shows a comprehensive selection guidance table, between LoxIQ™ (our phone-based access control solution) and ProxessIQ™ (our online, enterprise-class, PC-based access control system).

The next page is a screenshot of the "Support & Data Sheets" tab on the Proxess website and shows the icon to click on to open the LoxIQ™ software user manual.

The next page is the wiring diagram for the Mini-IQ.

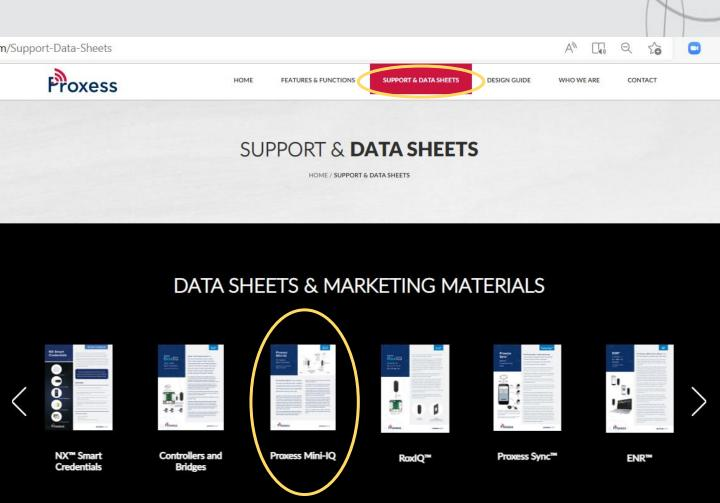
The final group of drawings are sample door device and wiring diagrams for some of the typical doors the Mini-IQ will secure:

- Typical storefront door with a mechanical flip-bolt
 - Including retrofit/upgrade guidance
- Perimeter panic-bar door
- Vehicle gate operator

For further info contact Proxess Support to schedule training.



Data Sheet Location: Mini-IQ



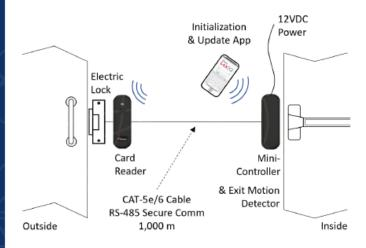
VIDEO TUTORIALS



Proxess Mini-IQ

PX Series Mini-Controller

Bluetooth™, On-Demand Edge Controller



The *Proxess Mini-IQ* is the simplest and most cost-effective door controller to install and operate, and rounds out the Proxess product line, supporting applications at every door type;

Storefronts, panic exits, vehicle parking gates, pedestrian gates, mortise, cylindrical and more. Only low voltage power is needed, so the only wiring you'll need at the door is to connect the Proxess high security card/mobile phone readers and an electric strike (mag, lock, etc.). Proxess' industry-first, built-in, request-to-exit motion detector option ensures Proxess is providing the lowest cost product to secure a door and an unlimited number of credentials can be supported by each Proxess Mini-IQ edge controller.

Built to our "less training required" standard, a simple click of the *Sync* button from the mobile phone app (in both Lox-IQ" & ProxessIQ") configures each Proxess Mini-IQ.

When more stringent security is required, an exit reader can also be connected.

An unlimited number of Proxess Mini-IQs can be added to your system, so you won't outgrow your investment.

Security is paramount and Proxess delivers with encrypted mobile phones and our *Network-on-Card* technology. This greatly reduces the cost of access point design, equipment prices and installation. All this technology keeps your cost low and your security high.

To that end, the Proxess Mini-IQ keeps the controller electronics securely on the inside, preventing network and lock relay tampering. Proxess also has an option for an integrated Request-to-Exit motion detector, further lowering the material and installation cost and complexity. For ordering simplicity, the Proxess Mini-IQ includes both mullion and single-gang adapter plates.

Further, in ProxessIQ™ systems, adding a Bluetooth™ bridge will bring all the mini-controllers within range online.





FEATURES

SIM	One-Click to add a card. One-click to add a door. One-click to initialize each. Doors can be added, moved and configured in the software in seconds, even from remote locations.			
	NETWORK-ON- CARD Proxess credentials go beyond just passing a number to the reader. They know where belong and perform a handshake with the readers for ultimate security.			-
EXP	Unlimited mini-controllers can be added to a Proxess system. Unlimited users and credentials can gain entry and exit through a Mini-IQ.			
ENC	ENCRYPTION Upstream and downstream communications utilize AES 256-bit encryption.			s utilize AES 256-bit encryption.
	DATABASE-ON- The Proxess Mini-IQ works with LoxIQ™, our phone-based database, cloud backup, multiple-phone operational redundancy.			ır phone-based database, cloud backup,
COM	Proxess Mini-IQ controllers are compatible with our multi-technology (Mifare DESFire EV 1, 2, or 3 & BLE), secure RS-485 readers and Proxess bridges provide migration to ProxessIQ* enterprise software as your needs grow.			s and Proxess bridges provide migration to
ONE DOOR, TWO READERS Standard configuration for a single door with both an entry & exit reader, provide control for forensic people counting; area loading analysis and contact tracing.				
EASY INSTALLATION		With only local power required, an optional built-in PIR REX and no IT overhead, the Proxess Mini-IQ provides the simplest access control installation for emergency/panic exits.		
EVENT REPORTING		Credential transactions and door events never linger as mobile credentials and bridges route them to the software.		
ADDITIONAL FEATURES				
√	Simplest access control installation. Configuration with a click in the management app.		√	Highest level security cards using Mifare DESFire EV 1, 2, or 3 and BLE Mobile Credentials
✓	Most cost-effective door control installation. All device connections located at the door.		√	Network-on-Card credentials & mobile app collect transactions from Proxess Mini-IQ
√	Built-in request-to-exit motion detector option reduces equipment and labor costs		√	Future RS-485 communication with Proxess locksets and downstream sub-controllers
~	For all door types: emergency egress, pedestrian gates, vehicle gates		~	Unlimited users per door and doors per system
~	Connect both (separately purchased) Entry and Exit card readers for 2-way control		~	With ProxessIQ only, bring mini-controllers online with Bluetooth bridges





SYSTEM SPECIFICATIONS

HOW TO ORDER:

PX-ST Mini-Controller with Pigtail & Enclosure
PX-REX Mini-Controller with Pigtail, Enclosure & REX
Both Mullion & Single-Gang Backplates Included
Requires RX-MU2 Card Reader



ELECTRICAL	
Line Voltage Input	12VDC
Current Consumption	100mA Typical, 3A Max
Output Voltage	12VDC
Output Current	2A (Relay Limited and Power Supply Dependent)
Alternate Output Voltage	3VDC
Alternate Output Current	500mA
Power Output (AF-AT Type 1)	10.3W

COMMUNICATIONS	
Reader Communication	2-wire, RS-485, Bi-Di- rectional, 230Kbps
Backhaul	Bluetooth Low Energy

SYSTEM SPECIFICATIONS		
Cardholders	Unlimited	
Mini-Controllers per System	Unlimited	
Time Zones - LoxIQ	Limited	
Time Zones – ProxessIQ	Unlimited	
Data Retention	30 Days, Flash Storage	
Door Open Time	0-255 Seconds	

FEATURES	
Reader Ports	2
Input for Request-to-Exit	Yes
Input for Door Contact	Yes
In/Out Reader Configuration	Yes

HARDWARE		
Housing	ABS Plastic	
Backplates	Powdercoated Metal	
Weight with Mullion plate	148g	
Weight with Single-Gang Plate	200g	
Weight as Shipped in Box	345g	
Mullion Mounting Backplate	▼	
Height	4.93" (125mm)	
Width	1.77" (45mm)	
Depth	1.05" (27mm)	
Single-Gang Backplate		
Height	5.25" (134mm)	
Width	2.75* (70mm)	
Depth	1.05" (27mm)	

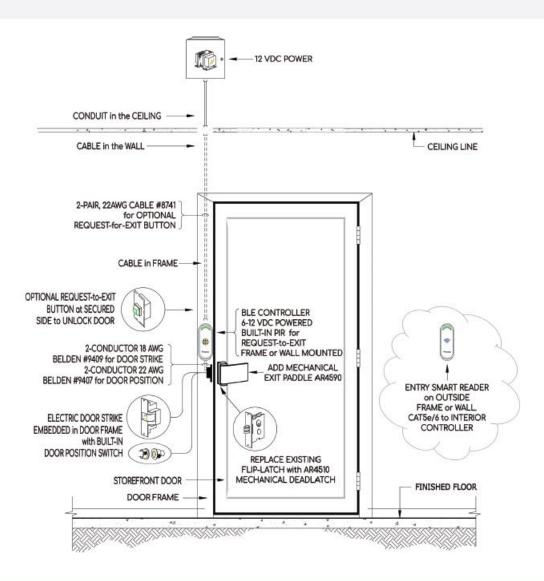
WIRING		
WIKING		
Power Cable Type	2C, 18AWG	
Reader Cable Type	CAT-6	
REX Cable Type	4C, 22AWG, OS	
Door Contact Cable Type	2C, 22AWG, OS	
Lock Release Cable Type	2C, 18AWG, OS	
RS-485 Cable Output Type	4C, 22AWG, OS	

ENVIRONMENT		
Operating Temperature PX-ST	-40C to 85C; -40F to 185F	
Operating Temperature PX-REX	-20C to 60C;-4F to 140F	





SAMPLE DOOR DEVICE LAYOUT AND CONNECTIVITY



- · Proxess has a library of door drawings. Contact Proxess for specific door drawings required for your design project.
- Contact Proxess if dealer requires help in sourcing auxiliary hardware products for Mini-Controller doors such as panic devices, electric strikes, magnetic locks or narrow-rail, storefront door locks & exit handles/paddles.



LoxIQ™ vs ProxessIQ ™ Matrix

ess.com/Design-Guide



IOME FEATURES & FUNCTION

LoxIQ

SUPPORT & DATA SHEETS



ProxessIQ

WHO WE ARE

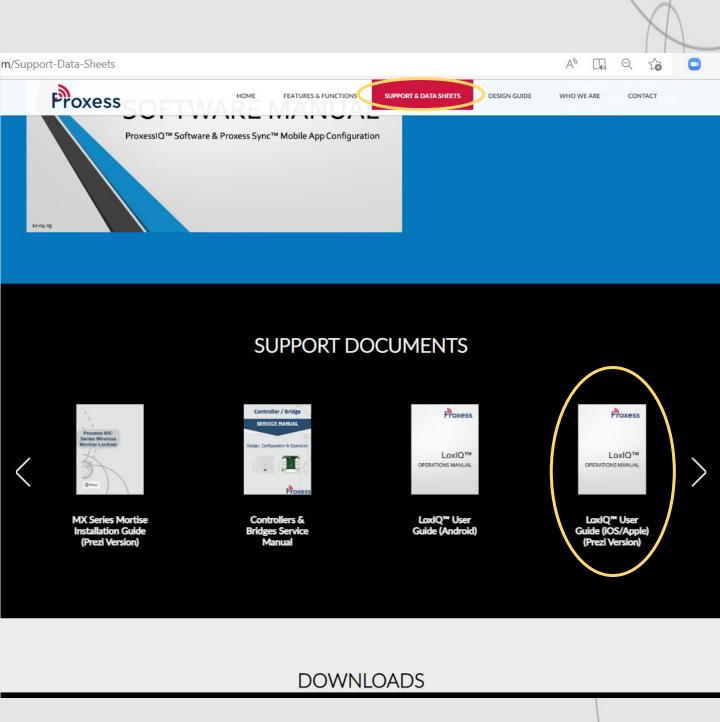
CONTAC

2

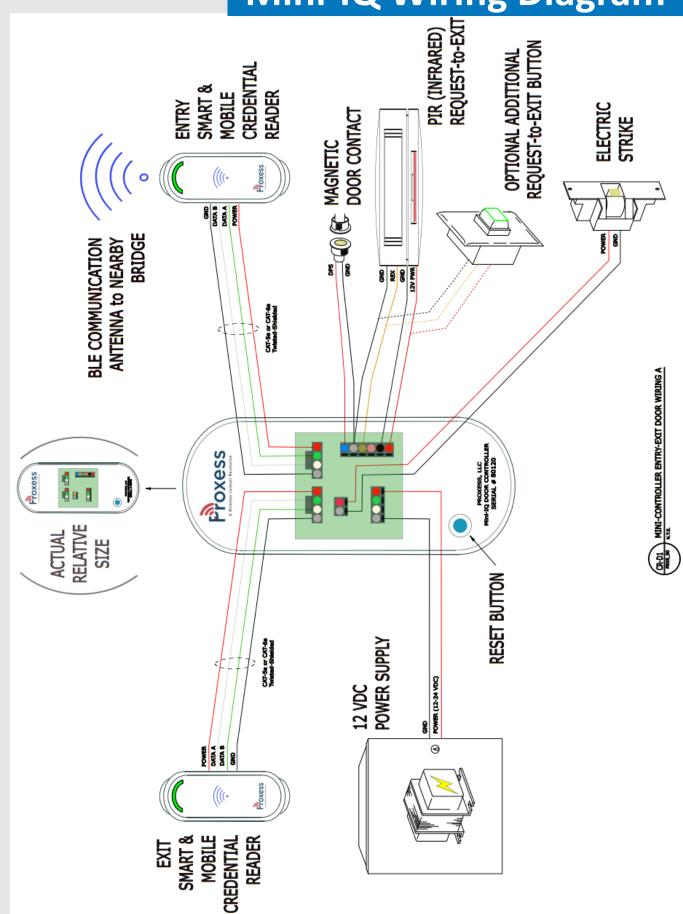
FEATURE/FUNCTION

	LOXIG	
ACS & Database on	Phone(s)	Computer
Backup	Cloud	IT Selected Location
Make Database Changes	Phones	Computers
Clients/Administration	Unlimited Phones	Unlimited PCs
Lockset Connectivity	Wire-free, Network-on-Phone	Online Wireless, Wirefree and/or Network-on- Phone
Mini-Controller Connectivity	Wire-free, Network-on-Phone	Online Wireless, Wirefree and/or Network-on- Phone
Bridges/Gateways/Hubs	No	Yes
Audits to Software	Present Management App to Door	Present Management App to Door Present Card to Enrollment Reader Use Card at Checkpoint Reader
Emergency Key Over-ride Tracking	Yes	Yes
Mobile Credential Audits to Software	Real-time	Real-time
Mobile Credential Rights Changes	Real-time	Real-time
Mobile Credential Online & Offline Operation	Yes	Yes
Lockdown from the Locksets	Yes	Yes
Lockdown from Mobile Credential	Yes	Yes
Lockdown from Software	No	Yes
Open Door Remotely from Software	No (Alternative: Give temporary Mobile Credential)	Yes
Email Notifications	No	Yes
Custom Time Schedules	2	Unlimited
Doors per System	Unlimited	Unlimited
Credentials per System	Unlimited	Unlimited
No-Touring to Doors to add Cards	No-Touring Required (Network-on-Card/Phone)	No-Touring Required (due to Network-on-Card)
Door Unlock Schedules	No	Unlimited

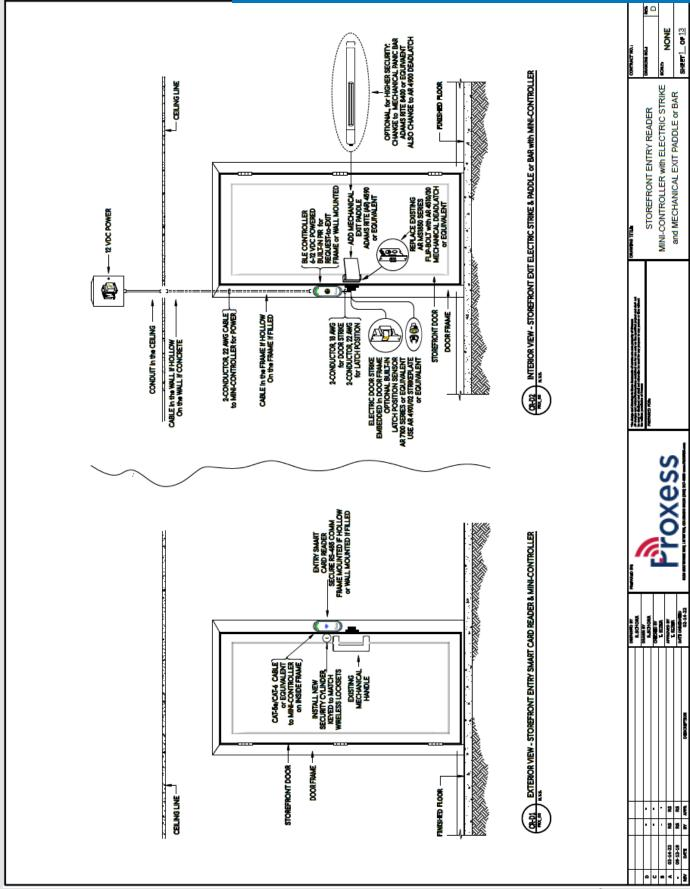
Operations Manual Location: LoxIQ™



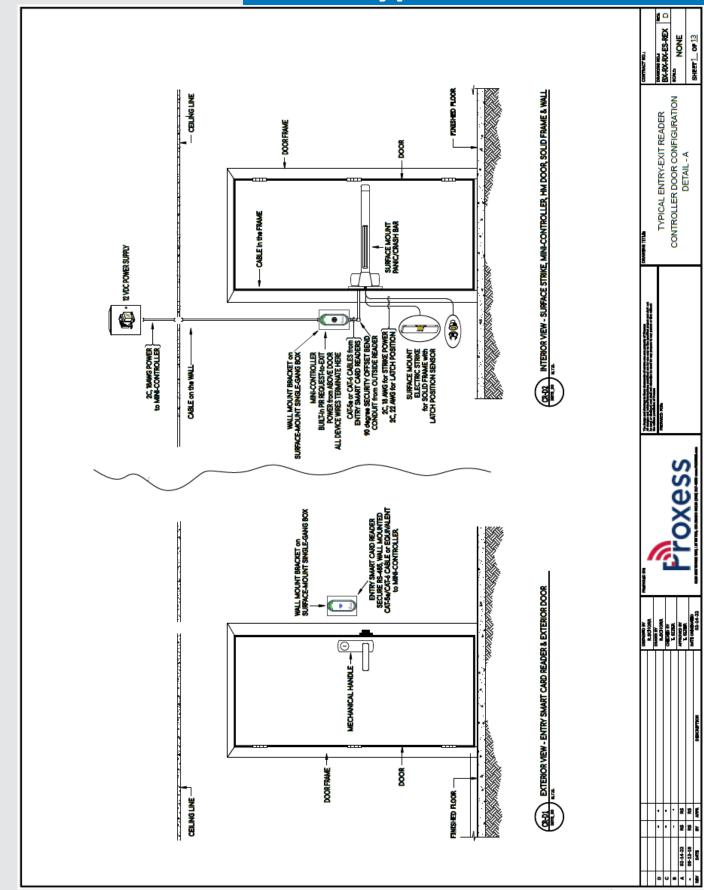
Mini-IQ Wiring Diagram



Door Typical - Storefront



Door Typical – Panic-Exit



Door Typical – Vehicle Gate

